RADA T2 300, T2 300B AND T2 320 TIMED FLOW SHOWER CONTROL





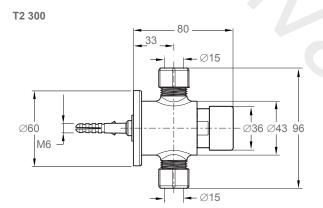




- WRAS Approved
- KIWA Approved
- Aesthetic and robust design
- Energy and water saving adjustable flow
- Easy servicing one piece cartridge
- Non-concussive action



Dimensions (mm)



Specify as: Rada T2 300 (2.1762.063)

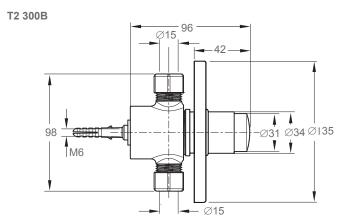
Surface mount, chrome finish, push button shower control with 30 (±10) seconds time flow.

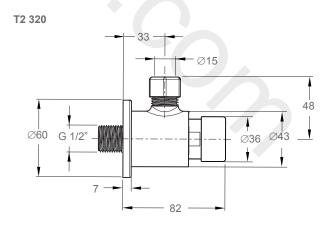
Specify as: Rada T2 300B (2.1762.061)

Built in, chrome finish, push button shower control with 30 (±10) seconds time flow.

Specify as: Rada T2 320 (2.1762.062)

Surface mount, chrome finish, push button shower control for use with 30 (±10) seconds time flow.





Kohler Mira Limited

Cromwell Road
Cheltenham
Gloucestershire
GL52 5EP

Specification Enquiries

Tel: 0844 571 1777 Fax: 0844 472 3076

Email: rada_technical@mirashowers.com

www.radacontrols.com



TECHNICAL SPECIFICATION

Installation and Maintenance

Please refer to the appropriate Product Manual.

Connections

T2 300 Inlets/Outlet: 15 mm compression
T2 300B Inlets/Outlet: 15 mm compression
T2 320 Inlet: 1/2" BSP male parallel threaded

outlet: 15 mm compression

Approvals

WRAS listed (Water Regulations Advisory Scheme).

KIWA UK Approved.

Designed, manufactured and supported in accordance with accredited BS EN ISO 9001:2008 Quality Management Systems and BS EN ISO 14001:2004 Environmental Management Systems.

Operation

The shower controls are designed to give approximately 30 (+/- 10) seconds of flow duration when the button is pressed and released.

Materials

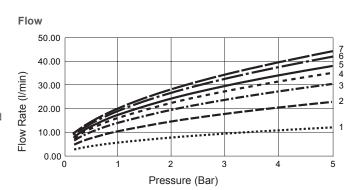
Body: Chrome plated brass
Push Button: Chrome plated brass

Concealing Plate on T2 300B: Chrome plated brass

Pressures

Minimum Operational Pressure: **0.2 bar**Maximum Operational Pressure: **5 bar**Maximum static pressure: **10 bar**

The internal time flow cartridge provides a choice of 7 flow settings to give the most economical flow rate over the pressure range available. The cartridge is factory set in the minimum flow restriction position. This can be adjusted to suit individual site requirements.



Weight

	Product	Gross Weight (kg's)	Total Packaged Weight (kg's)
	Rada T2 300	0.545	0.625
	Rada T2 300B	0.705	0.785
	Rada T2 320	0.545	0.625

Gloucestershire, GL52 5EP

Specification Enquiries

Tel: 0844 571 1777, Fax: 0844 472 3076 Email: rada_technical@mirashowers.com www.radacontrols.com The company reserves the right to alter product specification without notice. © January 2012 Kohler Mira Limited. All rights reserved.

No part of this document, or any accompanying document, may be reproduced or transmitted in any form or by any means, including photocopying or electronically, without the permission of Kohler Mira Limited.





