



DS102

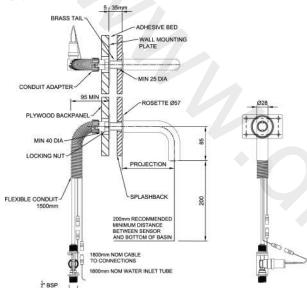
# DOLPHIN WALL PLATE MOUNTED INFORM (SMART) TAP

#### INSTALLATION AND MAINTENANCE GUIDE

#### PRODUCT CODES

DS102.130 → 130mm Projection
DS102.180 → 180mm Projection
DS102.230 → 230mm Projection
DS102.280 → 280mm Projection
DS102.330 → 330mm Projection

#### DS102



#### TECHNICAL DATA

- > Dolphin Wall Plate Mounted InForm (SMART) Tap
- > Manufactured from high-quality, highly durable 1.4401 (316) Marine grade stainless steel.
- > Self-Monitoring Analysis and Recording Technology (SMART) allows the Facilities Manager to connect point to point via the Dolphin SMART App when used with the optional Bluetooth Adaptor (Sold separately -Order product code 25148)
- > Infra-Red Touch Free Tap for ultimate hygiene prevents cross contamination Sensor mounted in end of spout
- > Designed to be front mounted for when rear access installation is not possible
- > Flow rate 3.78 litres/minute with the standard fitted flow regulator (contained within Neoperl TT cache aertor) at any pressure between 0.5 and 6 bar\*
- $\,\,$  Other flow rates including 1.89 litres/minute available to special order please enquire  $\overset{*}{}$
- > Water Supply: Single inlet cold or pre-mixed a TMV2 or TMV3 thermostatic mixing valve is recommended for premixed applications
- > Maximum operating water temperature 60°C
- > Power Supply: \*\*
- > Nominal Current: Less than ImA (Less than 25mA with Bluetooth)
- > Nominal Power: Less than IW
- > Security Time can be adjusted via the App

Default 20 Seconds (60 Seconds max)

> IP68 Connector

\* See page 4 for flow rates and other options

\*\* See page 3 for power supply options

#### **PRODUCT CODES**

DS102.130 > 130mm Projection
DS102.180 > 180mm Projection
DS102.230 > 230mm Projection
DS102.280 > 280mm Projection
DS102.330 > 330mm Projection

#### Coding Explained

#### Style

DS102 90° Bent Spout - Wall Mounted DS10X.XXX.X

#### Projection

130/180/230/280/330mm DS10X.XXX.X

#### Finish

I Brushed Satin

2 Mirror Polished

3 PVD Brushed

4 PVD Mirror

5 Powder Coated

DSI0X.XXX.0

#### Colour

Suffix to end of code

(Number allocated by Dolphin Solutions)

#### Example Coding DS102.130.1

90° Bent Spout 130mm Projection Brushed Satin Finish

**Options** 

Bluetooth

PVD

Powder Coating

#### PACK CONTENTS



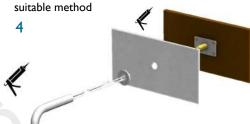
N.B. For replacements 1&3 come as an assembly Part No. 25655



3

Fix the wall Tail/Mounting Plate assembly with 4 screws supplied. IMPORTANT: Slot to be on underside of tail. Ensure wall plate is level as this dictates tap angle and rotation.

Protect Brass Tail with low tack tape / other



Fit Splashback with adhesive (or other fixing method as required) leaving mounting assembly

Insert in order - plugged cables and then pipe from

the tap into mounting assy and feed through. DO **NOT** Remove connectors from cable or pipe ends

until after they have passed through the conduit.

**Options** 



? Order 25148 separately

25147 UK Mains Adaptor 25428 EURO Mains Adaptor 25240 Hardwire Transformer 25241 Battery Pack



Standard

Bar 0.5 min 6.0 max



60 🏑



L/min 3.78 max @ 2 bar

#### PRE INSTALLATION

> Please check that all the components in the list above are present and that they are in good condition before installation. If any components are missing contact Dolphin Solutions.

### **▲ WARNING**

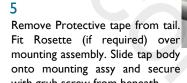
- > Highly reflective surfaces directly beneath the sensor of this product, in particular polished finish basin wastes/strainers, will cause false activation of the infrared sensors and can result in malfunction. We recommend Satin or Matt finish products which can be found on our website.
- > Sitting water may also cause the tap to activate
- > All Plumbing and Electrical installation must be carried out by a qualified person and in accordance with applicable codes and regulations.
- Do not kink the water supply hose.

## INSTALLATION

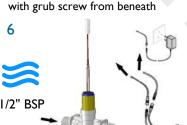
Ø40



Power Supply Options:\*\*



protruding



> Switch on power supply

> The sensor is self adjusting.\*

\*Further adjustments can be made by purchasing the Bluetooth Adaptor and downloading the App

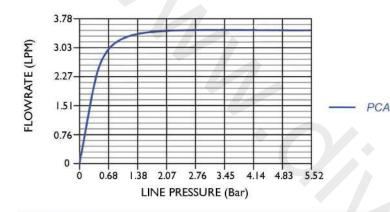


Open hot and cold water supply and check that connections are

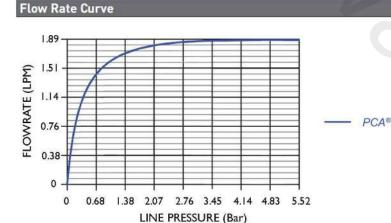
#### MAINTENANCE

DO NOT use steel wool or cleansing agents containing alcohol, acid, abrasives or the like. Use of any prohibited cleaning or maintenance products or substances could damage the surface of the tap. For surface cleaning of tap use ONLY soap and water then wipe dry with a clean soft cloth. Protect taps from splattering of harsh cleansers when cleaning surroundings.





# PCA® Perlator® Faucet Aerator -3.78 Ipm max Pressure Compensating Tom Thumb® Size





PCA® Perlator®
Laminar Stream - 1.89 lpm max
Pressure Compensating Tom Thumb® Size

#### POWER SUPPLY OPTIONS

#### **UK MAINS ADPATOR PRODUCT CODE 25147**

(Other Adaptor pin and power supply configurations available upon request):

- > Input voltage: 100 240V AC +/- 10%, 50 60 Hz
- > Output voltage: 6.75V DC + 0.15V/ -0.35 V
- > Secondary current: 0 350 mA DC
- > Buffer capacitors: The adaptor secondary contains 3 buffer capacitors (necessary to close the solenoid valve in case of power outage):
- $-2 \times 2200 \mu F$ ,  $-1 \times 100 \mu F$

Certifications: EN 60335-1, EN 60950-1

> Im Cable

#### **HARDWIRE TRANSFORMER PRODUCT CODE 25240**

) Input voltage: I00  $240V \pm 10\% 50-60 \text{ Hz} \pm 3 \text{ Hz}$ 

Output voltage: 6.6V DC ± 5%Secondary current: 200 mA DC

> Buffer capacitors: one buffer capacitor 4700  $\mu F$  (necessary to close the solenoid valve in case of power outage)

Certifications: EN 60335-1, EN 61558-2

> Im Cable (Transformer to Tap), 2m Cable (Transformer to Mains)

#### **BATTERY PACK PRODUCT CODE 25241**

- Requires a 6V lithium battery (CR-P2, approx. I.500mAh) which has a lifetime of 200.000 switching cycles or 3-5 years depending on user frequency.
- > 100mm Cable (Approx)
- > Important note the battery unit can't be used in combination with the Bluetooth adaptor.

The battery unit contains the CR-P2 battery as delivery content. The housing enables a fixation on wall by using the mounting clips (part of the housing but screws are not included) or the rear affixed Velcro tape

#### **BLUETOOTH ADAPTOR PRODUCT CODE 25148**



Bluetooth® version 4.0.

The **current version** of the app required for using the system **must** be installed on the control unit in advance. The App is available for free in the iTunes Store (requires an Apple account) and the Google Play store (requires a Google account).

For operation under adverse environments, in buildings / rooms with reinforced concrete walls, steel and iron frame, or near of obstructions (eg furniture) of metal, the Bluetooth reception can be disturbed and interrupted.

#### Bluetooth®:

Power consumption: Less than 25mA Output: Bluetooth® - Class 2 Bluetooth® - version: 4.0 Bluetooth® - Transmission distance: about 10m (depending on the environments) Automatic safety shut-off:(10/20/60 seconds - adjustable) 20 s Run-on time (0 - 10 s adjustable): I s Detection Range - Levels I to 10 (10 = 120mm approx) 10