# AQUALISA iSYSTEM™ SMART CONCEALED

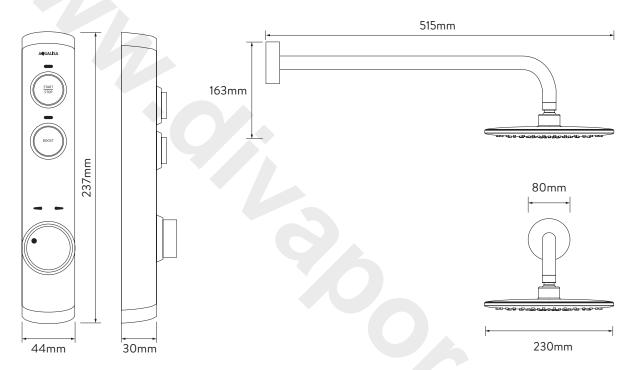


WITH FIXED WALL DRENCHER - GRAVITY PUMPED

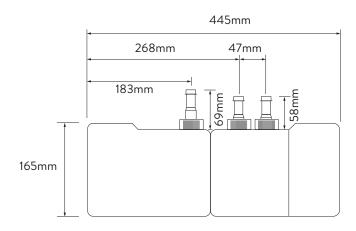
.....

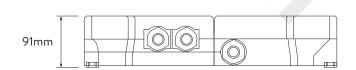
**DIMENSIONAL DRAWINGS** 

### CONTROLLER



## AQUALISA SMARTVALVE™





# AQUALISA iSYSTEM™ SMART CONCEALED



WITH FIXED WALL DRENCHER - GRAVITY PUMPED

.....

### TECHNICAL SPECIFICATIONS

Minimum pressure requirements	Aqualisa SmartValve <sup>TM</sup> must be sited no higher than the base level of the cold water cistern (Gravity Pumped)
Maximum pressure requirements	1bar (Gravity)
Aqualisa SmartValve™ inlet fitting connections	15mm push fit
Valve inlet centres	48mm
Inlet supply positions	Hot right, cold left
Aqualisa SmartValve™ outlet fitting connection	15mm push fit
Permissible Aqualisa SmartValve™ sitting location	Loft, airing cupboard, under bath
Supply temperature	Cold inlet temperature 1°C (minimum) Cold inlet temperature 15°C (maximum) Hot inlet temperature 65°C (maximum)
Water system	Gravity
Features	One touch start/stop control  LED display indicates when pre-selected temperature has been reached  Compatible with wired remote control  Boost button for enhanced flow  Wi-Fi & App compatible – control your product with your smart phone and smart home device e.g. Alexa, Google  App functions include start/stop, shower timer, user dashboard, usage tracker and help & support
Colour	Aqualisa SmartValve <sup>TM</sup> Chrome
Guarantee period	5-year guarantee – shower unit
	2-year guarantee – shower head
Approvals	CE Marking